C950 STAMPED CARRIAGE HOUSE LONG

PERSONALIZING OPTIONS

GOOD / BETTER / BEST

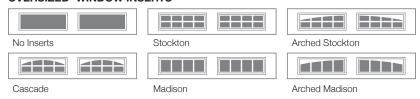
COLORS1




PAINTED WOODTONES¹



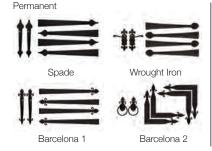
OVERSIZED⁴ WINDOW INSERTS

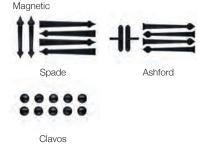


GLASS



EXTERIOR HARDWARE







Specifications

-	
Panel Style	Stamped Carriage House
Section Construction	2" Thick - 1-Sided Steel
Section Material	Heavy Duty / 25 ² Ga. Steel
Insulation Type	No Insulation



R-value / Thermal Performance	
Powder Coating ¹	188 colors
Window Style ³	Oversized ⁴ [42" x 15"]
Glass	Non-Insulated
Wind Load	Non-Impact and Impact Rated
Warranty	Limited Lifetime on Sections 3 Years on Springs 6 Years on Hardware

1 Refer to your local Dealer for exact color and woodtones match. 2 Lower steel gauge [ga.] number indicates stronger steel. 3 Model number indicates window style. 4 Long [40.5" x 12.75"] windows will be substituted in doors with windows in 18" sections.

Your Local Garage Door Professional

